

Ditty Sheets 1–28


Use these Ditty Sheets when your child can read all the Set 1 Speed Sounds and can sound blend.

Try to read one or two Ditties each day.

OXFORD

Ditty 1: pop

Speed Sounds - read the sounds (not the letter name)



Green Words - read these words by blending the sounds together

|--|

Red Words - read these words but tell your child the word if they get stuck

I <u>th</u>e

I got pop

dad got a sip

<u>th</u>e dog did not



Remember not to read the Ditty to your child first. As your child reads the Ditty, be patient and give your child plenty of praise.

Ditty 2: tag

Speed Sounds - read the sounds (not the letter name)

tas dg n	m	i
----------	---	---

Green Words - read these words by blending the sounds together

m	n	nar	it	dad	is
	am	n am	nan am	it nan am	dad it nan am

Red Words - read these words but tell your child the word if they get stuck



tag

dad is it

tag

nan is it

tag

I am it



Remember not to read the Ditty to your child first. As your child reads the Ditty, be patient and give your child plenty of praise.

Ditty 3: a man and a dog

Speed Sounds - read the sounds (not the letter name)

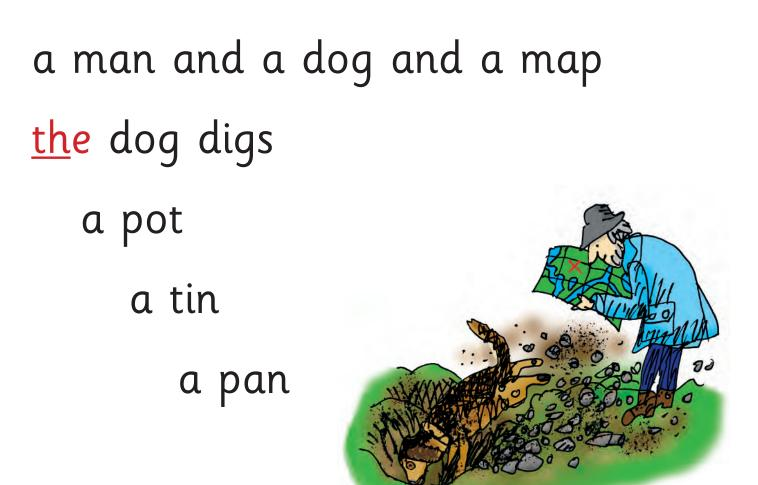
amng pd sto

Green Words - read these words by blending the sounds together

tin	man	dog	map	pot	pan	and	
dig	digs						

Red Words - read these words but tell your child the word if they get stuck

<u>th</u>e



Remember not to read the Ditty to your child first. As your child reads the Ditty, be patient and give your child plenty of praise.

Ditty 4: in the pan

Speed Sounds - read the sounds (not the letter name)

|--|

Green Words - read these words by blending the sounds together

in			
----	--	--	--

Red Words - read these words but tell your child the word if they get stuck

(<u>th</u>e I

in <u>th</u>e pan

in <u>th</u>e big mug

I sit

I sip



Remember not to read the Ditty to your child first. As your child reads the Ditty, be patient and give your child plenty of praise.

Ditty 5: the big bag **Speed Sounds** - read the sounds (not the letter name) b i g n u t m a р C S Green Words - read these words by blending the sounds together bat big map bag is bun cap in

Red Words - read these words but tell your child the word if they get stuck

<u>th</u>e

in <u>th</u>e big bag is

- a bun
- a bat

a map

a cap



Remember not to read the Ditty to your child first. As your child reads the Ditty, be patient and give your child plenty of praise.

Ditty 6: naps

Speed Sounds - read the sounds (not the letter name)

S	n	i	a	g	С	t	d	р	m	b	u	0	
---	---	---	---	---	---	---	---	---	---	---	---	---	--

Green Words - read these words by blending the sounds together

in	cat	on	bus	dog	mat	nan	pot	
nap	o na	ps						

Red Words - read these words but tell your child the word if they get stuck

<u>th</u>e

a dog naps on <u>th</u>e mat

nan naps on <u>th</u>e bus

a cat naps in <u>the</u> pot



Remember not to read the Ditty to your child first. As your child reads the Ditty, be patient and give your child plenty of praise.

Ditty 7: pup in the mud

Speed Sounds - read the sounds (not the letter name)

i	0	m	n	S	р	d	b	t	u	$\left(\right)$
---	---	---	---	---	---	---	---	---	---	------------------

Green Words - read these words by blending the sounds together

pup	mud	tub	mop	up	in	tut	
sit	sits						

Red Words - read these words but tell your child the word if they get stuck

<u>th</u>e I

pup sits in <u>the</u> mud tut tut pup sits in <u>the</u> tub I mop up <u>the</u> mud

Remember not to read the Ditty to your child first. As your child reads the Ditty, be patient and give your child plenty of praise.

Ditty 8: a cub sits

Speed Sounds - read the sounds (not the letter name)

(caubsoigmtnpd	k	
----------------	---	--

Green Words - read these words by blending the sounds together

in	cub	mud	sun	pup	kit	bin	on	
dig	digs	sit	sits	nap	naps			

Red Words - read these words but tell your child the word if they get stuck

<u>th</u>e

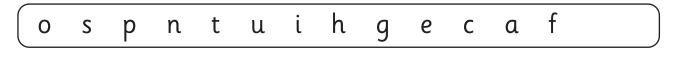
a cub sits in <u>th</u>e sun

a pup digs in <u>th</u>e mud

a kit naps on <u>th</u>e bin

Ditty 9: put it on

Speed Sounds - read the sounds (not the letter name)



Green Words - read these words by blending the sounds together

get is top on cat hat fun it	
------------------------------	--

Red Words - read these words but tell your child the word if they get stuck

I put

I put on a top

- I put on a hat
- I get a cat
- it is fun



Remember not to read the Ditty to your child first. As your child reads the Ditty, be patient and give your child plenty of praise.

Ditty 10: in the sun Speed Sounds - read the sounds (not the letter name) sh p s n t i u o a m g e

Green Words - read these words by blending the sounds together

|--|

Red Words - read these words but tell your child the word if they get stuck

I <u>th</u>e

- I sit in <u>th</u>e sun
- I sit on a mat
- I get a net
- I get a <u>sh</u>ip



Ditty 11: I get a hat **Speed Sounds** - read the sounds (not the letter name) h i b <u>sh</u> g t a S е n р u 0 Green Words - read these words by blending the sounds together shut <u>sh</u>op bag bus hat but is get on

Red Words - read these words but tell your child the word if they get stuck

I <u>th</u>e

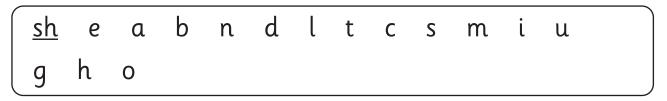
- I get a hat
- I get a bag
- I get on a bus

but <u>the</u> <u>sh</u>op is <u>sh</u>ut



Ditty 12: a bash

Speed Sounds - read the sounds (not the letter name)



Green Words - read these words by blending the sounds together

ba <u>sh</u>	cut	sob	am	hug	sad	big	on	
leg	mum							
dab	dabs							

Red Words - read these words but tell your child the word if they get stuck

Ι <u>th</u>e my

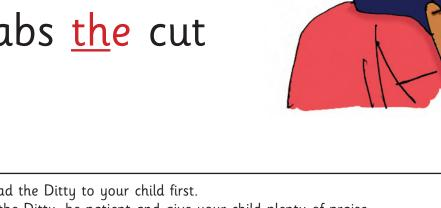
a ba<u>sh</u> on my leg

sob

I am sad

mum dabs <u>the</u> cut

big huq





Ditty 13: the pet shop

Speed Sounds - read the sounds (not the letter name)

<u>sh</u>	t p	h	е	0	g	d	С	b	n	u	a	i	
-----------	-----	---	---	---	---	---	---	---	---	---	---	---	--

Green Words - read these words by blending the sounds together


<u>sh</u> op	di <u>sh</u>	at	pet	get	hut	dog	cat	
hen	bed							

Red Words - read these words but tell your child the word if they get stuck

<u>th</u>e I

at <u>th</u>e pet <u>sh</u>op I get

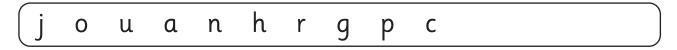
- a dog di<u>sh</u>
- a cat bed
- a hen hut



Remember not to read the Ditty to your child first. As your child reads the Ditty, be patient and give your child plenty of praise.

Ditty 14: I can

Speed Sounds - read the sounds (not the letter name)



Green Words - read these words by blending the sounds together

jog	hop	can	run	hug	
-----	-----	-----	-----	-----	--

Red Words - read these words but tell your child the word if they get stuck



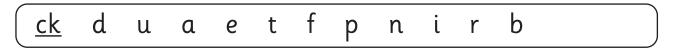
- I can hop
- I can jog
- I can run
- I can hug



Remember not to read the Ditty to your child first. As your child reads the Ditty, be patient and give your child plenty of praise.

Ditty 15: pens

Speed Sounds - read the sounds (not the letter name)



Green Words - read these words by blending the sounds together

|--|--|

Red Words - read these words but tell your child the word if they get stuck

Ι

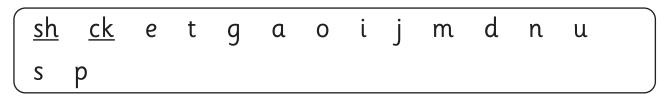
I pi<u>ck</u> up a fat pen I pi<u>ck</u> up a red pen I pi<u>ck</u> up a bad pen



Remember not to read the Ditty to your child first. As your child reads the Ditty, be patient and give your child plenty of praise.

Ditty 16: jam

Speed Sounds - read the sounds (not the letter name)



Green Words - read these words by blending the sounds together

di <u>sh</u> tu <u>ck</u> si <u>ck</u> g	jet pot	jam in	pan am
--	---------	--------	--------

Red Words - read these words but tell your child the word if they get stuck

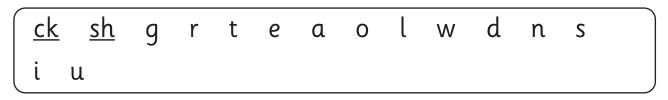
I of

I get a pot of jam I get a di<u>sh</u> of jam I get a pan of jam I tu<u>ck</u> in I am si<u>ck</u>

Remember not to read the Ditty to your child first. As your child reads the Ditty, be patient and give your child plenty of praise.

Ditty 17: fish

Speed Sounds - read the sounds (not the letter name)



Green Words - read these words by blending the sounds together

|--|

Red Words - read these words but tell your child the word if they get stuck

Ime

I get a rod

- I get a net
- I sit on a ro<u>ck</u>

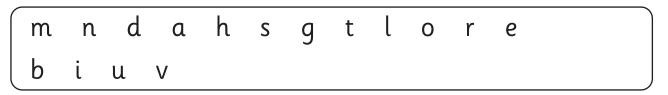
wi<u>sh</u> me lu<u>ck</u>



Remember not to read the Ditty to your child first. As your child reads the Ditty, be patient and give your child plenty of praise.

Ditty 18: my dad

Speed Sounds - read the sounds (not the letter name)



Green Words - read these words by blending the sounds together

hat	sun	dad	van	has	red	big	tum	
and	got							
lot	lots	hug	hugs					

Red Words - read these words but tell your child the word if they get stuck

my of

<mark>my</mark> dad has got

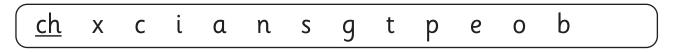
- a red van
- a sun hat
- a big tum

and lots of hugs



Ditty 19: can I?

Speed Sounds - read the sounds (not the letter name)



Green Words - read these words by blending the sounds together

can	get b	ox p	op
<u>ch</u> ip	<u>ch</u> ips	<u>ch</u> oc	<u>ch</u> ocs

Red Words - read these words but tell your child the word if they get stuck

I no of

can I get <u>ch</u>ips? no crips can I get pop? no can I get a box of <u>ch</u>ocs? no

Remember not to read the Ditty to your child first. As your child reads the Ditty, be patient and give your child plenty of praise.

Ditty 20: in the bath

Speed Sounds - read the sounds (not the letter name)

ng	<u>th</u>	<u>sh</u>	<u>ck</u>	S	n	b	a	W	r	е	0	
р	f t	u	i	d	l							,

Green Words - read these words by blending the sounds together

<u>sh</u> ip	ba <u>th</u>	lo <u>ng</u>	fi <u>sh</u>	in	red	fat	and	wet
du <u>ck</u>	du <u>ck</u> s	5						

Red Words - read these words but tell your child the word if they get stuck

(<u>th</u>e me

in <u>th</u>e ba<u>th</u>

- 1 red <u>sh</u>ip
- 2 fat du<u>ck</u>s
- 3 lo<u>ng</u> fi<u>sh</u> and a wet <mark>me</mark>



Ditty 21: a cat with a hat

Speed Sounds - read the sounds (not the letter name)

	<u>nk</u>	<u>th</u>	l	a	С	t	i	h	р	n	d	0	W
--	-----------	-----------	---	---	---	---	---	---	---	---	---	---	---

Green Words - read these words by blending the sounds together

wi <u>th</u>	do <u>ll</u>	pi <u>nk</u>	hat	pan	lid	cat	top	
		•		•			•	

- a cat wi<u>th</u> a top hat
- a pan wi<u>th</u> a lid
- a do<u>ll</u> wi<u>th</u> a pi<u>nk</u> hat



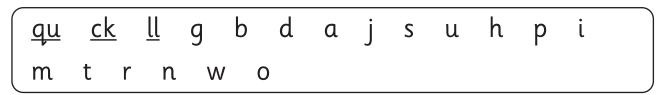




Remember not to read the Ditty to your child first. As your child reads the Ditty, be patient and give your child plenty of praise.

Ditty 22: up the hill

Speed Sounds - read the sounds (not the letter name)



Green Words - read these words by blending the sounds together

hi <u>ll</u>	<u>qu</u> ick	dad	mum	but	win	am	
up	run						
jog	jogs						

Red Words - read these words but tell your child the word if they get stuck

<u>th</u>e

Ι

```
dad jogs up <u>th</u>e hi<u>ll</u>
mum jogs up <u>th</u>e hi<u>ll</u>
but I run
I am <u>quick</u>
I win
```



Remember not to read the Ditty to your child first. As your child reads the Ditty, be patient and give your child plenty of praise.

Ditty 23: cats Speed Sounds - read the sounds (not the letter name) <u>th</u> a f n t c h s d m i Green Words - read these words by blending the sounds together

<u>th</u> in <u>th</u> is <u>th</u> at cat his sad mad fat	
--	--

Red Words - read these words but tell your child the word if they get stuck

my

a fat cat a sad cat a <u>th</u>in cat a mad cat <u>th</u>is cat <u>th</u>at cat his cat <u>my</u> cat



Remember not to read the Ditty to your child first. As your child reads the Ditty, be patient and give your child plenty of praise.

Ditty 24: packing

Speed Sounds - read the sounds (not the letter name)

<u>ck</u> apstno	c v d e	
------------------	---------	--

Green Words - read these words by blending the sounds together

pa <u>ck</u>	ted	vest	can	pants	
so <u>ck</u>	so <u>ck</u> s	5			

Red Words - read these words but tell your child the word if they get stuck

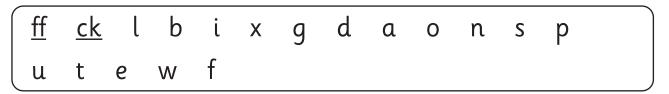
my I



Remember not to read the Ditty to your child first. As your child reads the Ditty, be patient and give your child plenty of praise.

Ditty 25: a big black dog

Speed Sounds - read the sounds (not the letter name)



Green Words - read these words by blending the sounds together

bla <u>ck</u>	wu <u>ff</u>	big	dog	in	soft	bed
six	and					
pup	pups					

a big bla<u>ck</u> dog and six bla<u>ck</u> pups in a soft bed

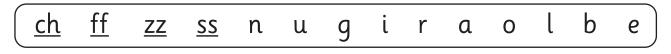
wu<u>ff</u> wu<u>ff</u>



Remember not to read the Ditty to your child first. As your child reads the Ditty, be patient and give your child plenty of praise.

Ditty 26: the bug

Speed Sounds - read the sounds (not the letter name)



Green Words - read these words by blending the sounds together

bu <u>zz</u>	<u>ch</u> in	o <u>ff</u>	gra <u>ss</u>	bin	leg	bug	on	
			•		0	•		

Red Words - read these words but tell your child the word if they get stuck

(<u>th</u> e	my			
---------------	----	--	--	--

<u>th</u>e bug bu<u>zz</u> bu<u>zz</u>

on <u>th</u>e gra<u>ss</u> on <u>th</u>e bin on my leg on my <u>ch</u>in



bu<u>zz</u> o<u>ff</u>

Remember not to read the Ditty to your child first. As your child reads the Ditty, be patient and give your child plenty of praise.

Ditty 27: a pink fish

Speed Sounds - read the sounds (not the letter name)



Green Words - read these words by blending the sounds together

pi <u>nk</u>	fi <u>sh</u> flo	a <u>sh</u>	alo <u>ng</u>	bla <u>ck</u>	its	red	
as it	pond	in					
swim	swims	fin	fins				

Red Words - read these words but tell your child the word if they get stuck

<u>th</u>e

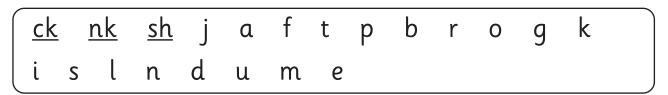
a pi<u>nk</u> fi<u>sh</u> swims its red fins fla<u>sh</u> as it swims alo<u>ng</u> in <u>th</u>e bla<u>ck</u> pond



Remember not to read the Ditty to your child first. As your child reads the Ditty, be patient and give your child plenty of praise.

Ditty 28: a fat frog

Speed Sounds - read the sounds (not the letter name)



Green Words - read these words by blending the sounds together

spla <u>sh</u>	<u>ı</u> ba <u>n</u> l	<u>c</u> fat	its	and	from	it
pond	frog	in				
ki <u>ck</u>	ki <u>ck</u> s	leg	legs	jump	jumps	
land	lands					

Red Words - read these words but tell your child the word if they get stuck

<u>th</u>e

a fat frog ki<u>ck</u>s its legs and jumps from <u>th</u>e ba<u>nk</u> it lands in <u>th</u>e pond





Remember not to read the Ditty to your child first. As your child reads the Ditty, be patient and give your child plenty of praise.